

SHIRE OF WOODANILLING

ORDINARY MEETING OF COUNCIL Minutes 15 December 2020

CONTENTS

1.	DECLARATION OF OPENING / ANNOUNCEMENT OF VISITORS 1.1. DISCLOSURE OF INTEREST AFFECTING IMPARTIALITY	2 2
2.	RECORD OF ATTENDANCE / APOLOGIES / LEAVE OF ABSENCE (PREVIOUSLY APPROVED)	4
3.	RESPONSE TO PREVIOUS PUBLIC QUESTIONS TAKEN ON NOTICE	4
4.	PUBLIC QUESTION TIME	4
5.	PETITIONS / DEPUTATIONS / PRESENTATIONS	4
6.	APPLICATIONS FOR LEAVE OF ABSENCE	4
7.	ANNOUNCEMENTS BY SHIRE PRESIDENT AND/OR DEPUTY PRESIDENT WITHOUT DISCUSS	SION4
8.	CONFIRMATION OF COUNCIL MEETING MINUTES: 8.1. ORDINARY MEETING OF COUNCIL HELD – 17/11/2020	4 4
9.	CONFIRMATION OF OTHER MEETING MINUTES:	4
10	.OFFICER'S REPORTS 10.1. LOT 158 PROSSER ROAD – OVERSIZE OUTBUILDING PRIOR TO A DWELLING 10.2. AUSTRALIA DAY COMMUNITY CITIZENSHIP AWARDS	5 5 15
11	.COUNCILLOR'S REPORTS ON MEETINGS ATTENDED 11.1. COUNCILLOR'S MEETINGS ATTENDED FOR THE PERIOD – 18/11/2020 – 11/12/2020	17 17
12	ELECTED MEMBERS' MOTION OF WHICH PREVIOUS NOTICE HAS BEEN GIVEN	17
13	MOTIONS WITHOUT NOTICE BY PERMISSION OF THE COUNCIL 13.1. COUNCILLORS AND /OR OFFICERS	17 17
14	. ITEMS FOR DISCUSSION	17
15	5. INFORMATION ITEMS 15.1. ADOPTION OF INFORMATION REPORTS 15.2. WWLZ INFORMATION REPORT – FOR THE PERIOD – OCT 2020 – NOV 2020 15.3. CESM INFORMATION REPORT – FOR THE PERIOD 01/10/2020 15.4. MONTHLY FINANCIAL REPORTS – FOR THE PERIOD 01/10/2020– 31/10/2020 15.5. SUNDRY DEBTORS OUTSTANDING – FOR THE PERIOD ENDING – 30/11/2020 15.6. SCHEDULE OF ACCOUNTS PAID FOR THE PERIOD 23/10/2020 – 11/11/2020	17 17 18 20 21 42 42
16	CLOSURE OF MEETING	45

These Minutes of the meeting held 17 November 2020 are confirmed as a true and correct record of proceedings without amendment. Confirmed on 15 December 2020 by the Presiding Member, Cr HR Thomson.

Cr HR Thomson Presiding Member

15-Dec-20

ORDINARY MEETING OF COUNCIL MINUTES

1. DECLARATION OF OPENING / ANNOUNCEMENT OF VISITORS

Meeting opened at 4.50pm

1.1. DISCLOSURE OF INTEREST AFFECTING IMPARTIALITY

Division 6 Subdivision 1 of the Local Government Act 1995 requires Council Members and Employees to declare any direct or indirect financial interest or general interest in any matter listed in this Agenda.

The Act also requires the nature of the interest to be disclosed in writing before the meeting or immediately before the matter be discussed.

NB: A Council member who makes a disclosure must not preside or participate in, or be present during, any discussion or decision making procedure relating to the declared matter unless the procedures set out in Sections 5.68 or 5.69 of the Act have been complied with.

DISCLOSURE OF INTEREST AFFECTING IMPARTIALITY

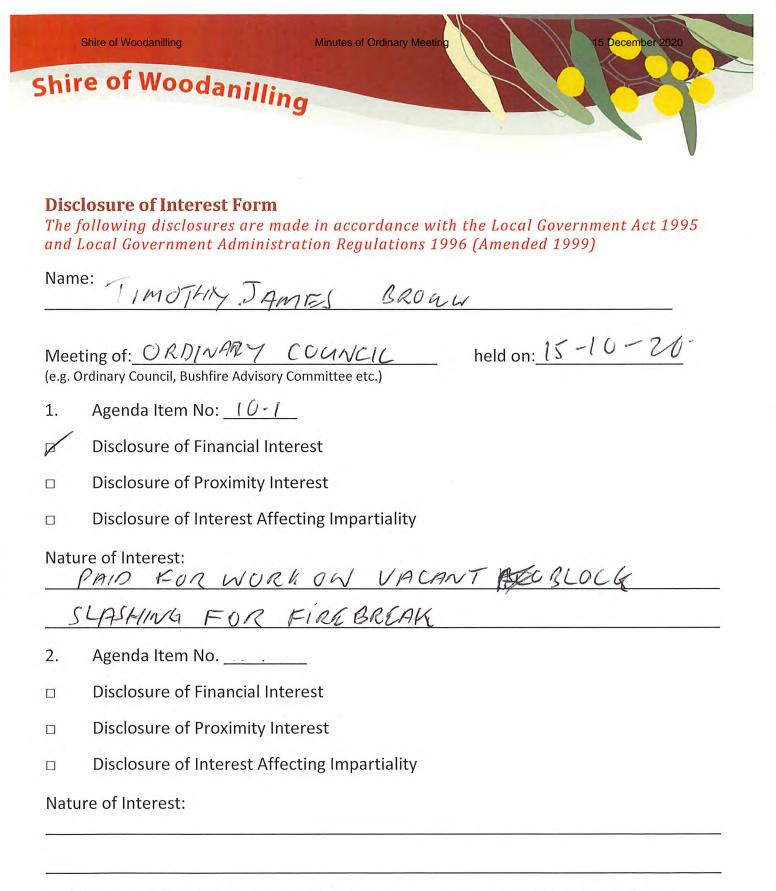
Disclosures of Interest Affecting Impartiality are required to be declared and recorded in the minutes of a meeting. Councillors who declare such an interest are still permitted to remain in the meeting and to participate in the discussion and voting on the particular matter. This does not lessen the obligation of declaring financial interests etc. covered under the Local Government Act.

To help with complying with the requirements of declaring Interests Affecting Impartiality the following statement is recommended to be announced by the person declaring such an interest and to be produced in the minutes.

"I (give circumstances of the interest being declared, eg: have a long standing personal friendship with the proponent). As a consequence there may be a perception that my impartiality on this matter may be affected. I declare that I will consider this matter on its merits and vote accordingly".

Cr Tim Brown declared a financial interest Item 10.1. A declaration of Interest form was completed.

Cr Thomson declared an impartiality to item 10.2.



I acknowledge that the abovementioned disclosures will be recorded directly into the minutes of the appropriate meeting.

02

Signature

2. RECORD OF ATTENDANCE / APOLOGIES / LEAVE OF ABSENCE (PREVIOUSLY APPROVED)

Present:

Cr HR Thomson Shire President Cr D Douglas Deputy Shire President Cr P Morrell Cr T Brown Apologies: Nil

Cr M Trimming Cr S Jefferies Stephen Gash Sue Dowson

Chief Executive Officer Deputy CEO

3. RESPONSE TO PREVIOUS PUBLIC QUESTIONS TAKEN ON NOTICE

Nil

4. PUBLIC QUESTION TIME

Nil

5. PETITIONS / DEPUTATIONS / PRESENTATIONS

Nil

6. APPLICATIONS FOR LEAVE OF ABSENCE

Nil

7. ANNOUNCEMENTS BY SHIRE PRESIDENT AND/OR DEPUTY PRESIDENT WITHOUT DISCUSSION

Shire President & CEO met with Fletchers Sheep feedlot Young's Rd Friday 11th Dec 2020 regarding the progress of the planning and construction.

8. CONFIRMATION OF COUNCIL MEETING MINUTES:

8.1. ORDINARY MEETING OF COUNCIL HELD – 17/11/2020

COUNCIL DECISION

Moved Cr Morrel seconded Cr Trimming

That the Minutes of the Ordinary Meeting of Council held 17 November 2020 be confirmed as a true and correct record of proceedings without amendment.

CARRIED 6/0

9. CONFIRMATION OF OTHER MEETING MINUTES:

Nil

10. OFFICER'S REPORTS

10.1. LOT 158 PROSSER ROAD – OVERSIZE OUTBUILDING PRIOR TO A DWELLING

PROPERTY DETAILS							
Assessment No:	A540	Owner:	Michelle Dyer				
Corresp. No: BA599		Date Received:	8 th December 2020				
Lot/Location No:	ot/Location No: 158						
Street Name:	Prosser Road		Suburb:	Woodanilling			

PURPOSE:	
Description of Proposed Use:	Oversize Outbuilding (storage)
Nature of any existing buildings and or/use:	Vacant Land
Zoning:	Local Rural
Zoning Use Code:	Local Rural
Heritage Listed:	N/A
Setback variation required:	N/A
Attachments: Yes	Locality Plan, Site Plan and shed plans.
Policy Applicable:	Attached

BRIEF SUMMARY

An application has been received by Council for an oversized outbuilding to be constructed on a vacant Local Rural zoned lot prior to the approval for a single dwelling at the site. The site is generally cleared and is 6.8 acres in area. The proposal meets the setback requirements for a Local Rural zone. The application does not meet all the Policy requirements for this zone however in assessing the application, it is the officer's recommendation that this application be approved with conditions.

BACKGROUND/COMMENT

The proposed outbuilding is to have a cumulative area of 144m² (12x 12). It is not unusual in regional areas and indeed larger Peri Urban properties adjacent to metropolitan areas to establish lockup outbuildings with the provision for carports for the storage of maintenance equipment.

It is also not unusual for Local Governments to introduce policies that recognise regional variations regarding outbuildings that recognise the need for an area greater than is provided for in Local Planning Policies.

STATUTORY/LEGAL IMPLICATIONS

Planning and Development Act 2005

Town Planning Scheme No.1. - The Town Planning Scheme enable the Local Government to adopt specific Policies in relation to various matters within the Local Government Area. The following is an excerpt from the Scheme with specific note should be made to clause 2.3.2:

2.3.2. A Local Planning Policy is not part of the Scheme and does not bind the local government in respect of any application for planning approval but the local government is to have due regard to the provisions of the Policy and the objectives which the Policy is designed to achieve before making its determination.

POLICY IMPLICATIONS

Local Planning Policy 2. –**Sheds/Outbuildings.** This policy requires that an outbuilding is not to exceed 72m² in area and is to have a maximum height of 4.2m. The policy also stipulates that an outbuilding is not to be constructed on a vacant Local Rural zoned lot without the prior approval for a dwelling. This policy was first adopted in 2005 with subsequent amendments in July 2008, October 2011, December 2011 and finally in September 2017. The policy is now well out of date and does not respond to the changing requirements of the Local Rural zone within the Shire of Woodanilling. As a function of any review of the Town Planning Scheme, Policy updates will also be proposed to better address required regional variations.

The proposal before Council does not meet the requirements of the TPS Policy 2 - Sheds/Outbuildings being both an oversized outbuilding (144m²) prior to approval for a dwelling however in this instance and recognising the intent of the building for storage and maintenance of the property, a variation should be granted in this instance.

FINANCIAL IMPLICATIONS

The appropriate Planning Application Fee has been paid.

STRATEGIC IMPLICATIONS

There are no current or relevant strategies relating to this application.

CONSULTATION/COMMUNICATION

Consultation is not required regarding this application.

RISK MANAGEMENT

Insignificant 1: Low (1)

VOTING REQUIREMENTS

Simple Majority

Declared a financial interest Cr Tim Brown left the meeting at 4.56pm completed declaration.

OFFICER'S RECOMMENDATION – ITEM 10.1 LOT 158 PROSSER ROAD – OVERSIZE OUTBUILDING PRIOR TO A DWELLING

Moved Cr Douglas seconded Cr Jefferies

That Planning Consent be granted for an oversized outbuilding prior to a dwelling at Lot 158 Prosser Road Woodanilling subject to the following conditions:

- 1) That the development be consistent with the development application dated 8th December 2020.
- 2) The outbuilding being setback in accordance with the site plan dated 8th December 2020 with setbacks marked in red.
- 3) The outbuilding being constructed in non-reflective material that does not adversely affect the amenity of the area; and
- 4) The outbuilding not being used for Human Habitation at any time.

Advice Notes:

- A building licence is required prior to the commencement of the construction of this building: and
- A Statutory Declaration is to be submitted, endorsed by all registered owners of the property and witnessed by an appropriate witness stating that the outbuilding is not to be used for Human Habitation at any time.

CARRIED 5/0

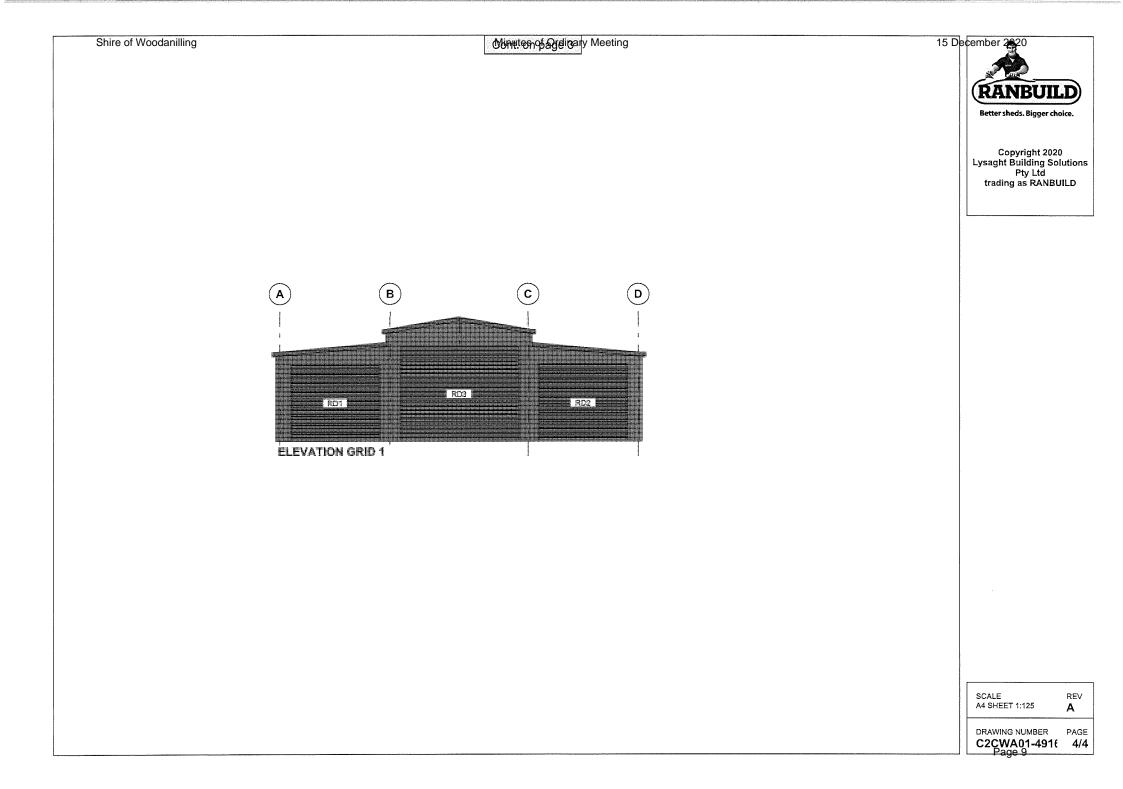
Cr Tim Brown returned to the meeting at 4.58pm

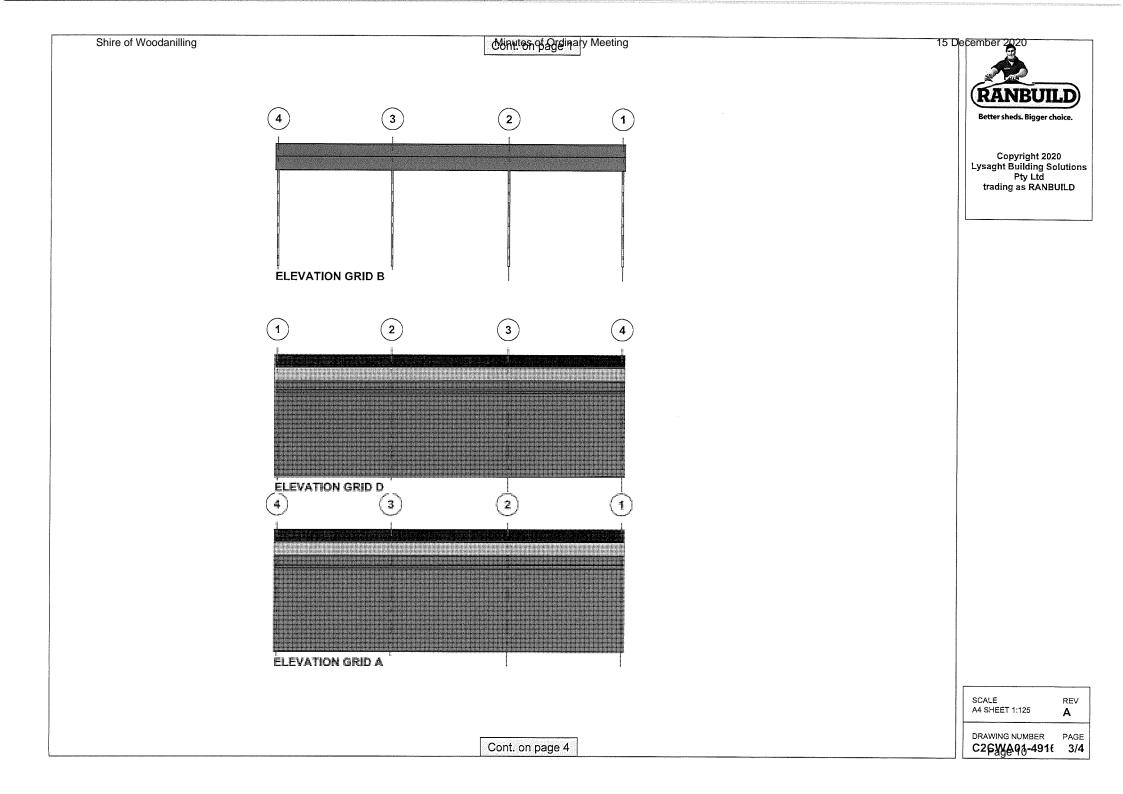
LOL 100 Prosser Road woodanining

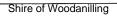


© Copyright, Western Australia Land Information Authority. No part of this document or any content appearing on it may be reproduced or published without the prior written permission of Landgate. Disclaimer: The accuracy and completeness of the information on this document is not guaranteed and is supplied by Landgate 'as is' with no representation or warranty as to its reliability, accuracy, completeness, or fitness for purpose. Please refer to original documentation for all legal purposes.

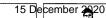






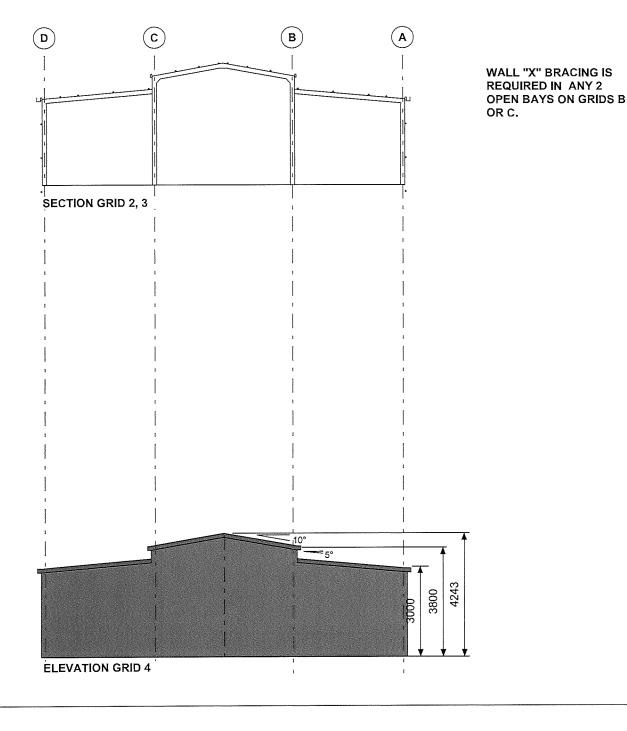


Minutes of Ordinary Meeting

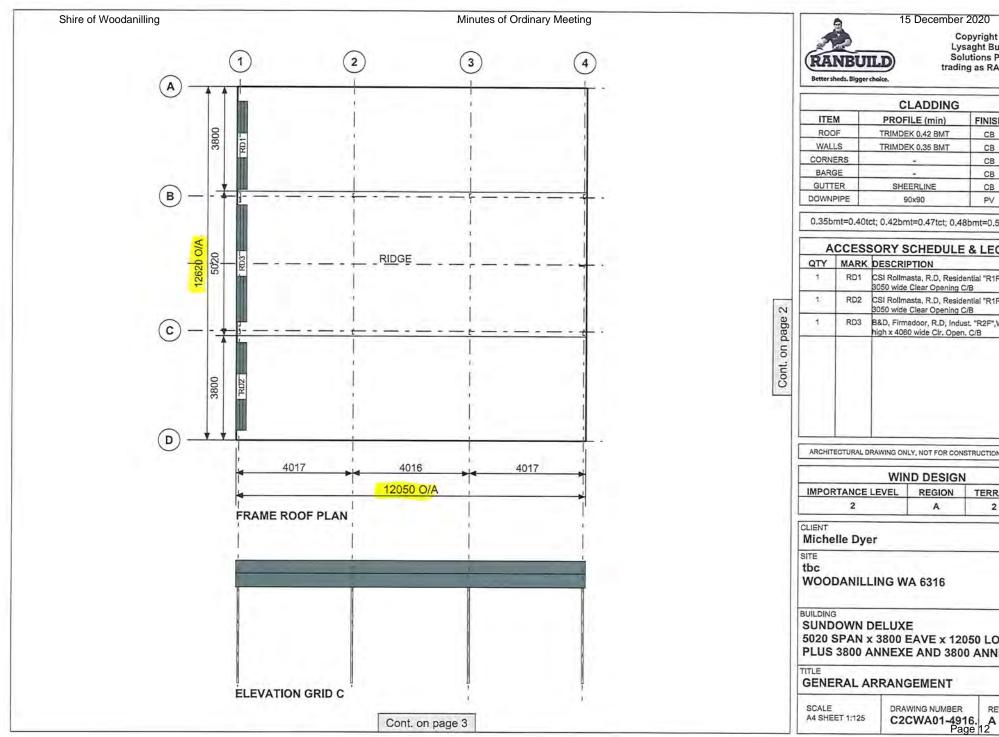


RANBUILD Better sheds. Bigger choice.

Copyright 2020 Lysaght Building Solutions Pty Ltd trading as RANBUILD



SCALE REV A4 SHEET 1:125 A DRAWING NUMBER C2CWA01-4916 2/4 Page 11



Copyright 2020 Lysaght Building Solutions Pty Ltd trading as RANBUILD CLADDING PROFILE (min) FINISH COLOUR TRIMDEK 0.42 BMT CB

PE TRIMDEK 0.35 BMT CB PE CB PE CB PE SHEERLINE CB PE 90x90 PV WT

0.35bmt=0.40tct; 0.42bmt=0.47tct; 0.48bmt=0.53tct

QTY		DESCRIP		& LEGEN				
1	RD1	CSI Rollma		ential "R1R", 255	0 high :			
1	RD2	CSI Rollma	SI Rollmasta, R.D, Residential "R1R", 2575 high x					
1	RD3		3&D, Firmadoor, R.D, Indust. "R2F",W/Lock , 3190					
ARCHITECTURAL DRAWING ONLY, NOT FOR CONSTRUCTION USE								
IMPOR	TANCE		D DESIGN REGION	1	1			
INF OF	2	LEVEL	A	TERRAIN 2	Ms 1.0			
CLIENT Michelle Dyer SITE tbc WOODANILLING WA 6316 BUILDING SUNDOWN DELUXE 5020 SPAN x 3800 EAVE x 12050 LONG PLUS 3800 ANNEXE AND 3800 ANNEXE								
SUND	OWN I	x 3800 E	AVE x 12					
SUND 5020 SUND 5020 S PLUS	OWN I SPAN 2 3800 A	x 3800 E	AVE x 12					

1/4

Local Planning Policy No 2 Sheds / Outbuildings

Policy Area

This Policy applies to the whole Shire.

Objective

In order to clarify the interpretation and application of Scheme provisions in relation to the development of sheds (outbuildings) and to maintain the character of the Shire and to ensure an adequate standard of residential accommodation.

Background

Town Planning Scheme No 1 does not specifically define or list outbuildings as a separate use of land.

Within 'residential' areas outbuildings when developed in conjunction with a house are governed by the provisions of the Residential Design Codes (2015) and are defined as an enclosed nonhabitable structure that is detached from any dwelling.

Carports and garages which abut or are attached to a dwelling are not included in this Policy.

Clause 8.2 (b)(iv) of the Scheme nominates the acceptable standards for outbuildings are a maximum area of 72 m^2 with a maximum height of 4.2m.

Clause 5.4.3 of the R Codes requires that outbuildings do not detract from the streetscape or the visual amenity of residents or neighbouring properties.

Within 'rural' areas outbuildings are normally considered as being ancillary to the main use of the property. Such uses defined within the Scheme include,

Use Class	Regional Rural	Local Rural
Agriculture - extensive	P	Р
Agriculture - intensive	D	D
Industry - rural	D	А
Rural home business	D	А
Rural pursuit	P	D

Setback from lot boundaries *		
All boundaries	20m	
Front and rear		10m
Side		5m

Clause 5.5 of the Scheme allows Council to consider variations to the setbacks from boundaries.

Policy Statement

- 1. Outbuildings will not require Planning Approval from Council in the Residential and Local Rural Zones provided that:
 - A dwelling already exists on the lot subject to the application;
 - The aggregate of all outbuildings does not exceed 72 m2 in size;
 - The outbuilding does not exceed 4.2m in height;
 - All buildings Are setback from lot boundaries in accordance with the R Codes and BCA requirements; and
- The outbuilding in the Residential Zone is placed behind the main residential building line. The building line means the setback of the existing dwelling even where this is greater than prescribed in the Scheme.

- Outbuildings in the Regional Rural Zone do not require a Planning Approval provided that they are to be setback more than 20m from any lot boundaries; unless a reduced setback is approved by Council. This includes farm buildings and sheds provided that they are not being used for commercial or industrial uses as defined or classified by the Scheme;
- 3. Outbuildings in the Commercial and Industrial Zones require a Planning Approval;
- 4. Outbuildings will not be approved on vacant land within the Residential Zone.
- 5. Outbuildings are not to be used for human habitation at any time.
- 6. Council in considering any application for an outbuilding will have specific regard to the proposed use and location of the outbuilding and how this might impact on the surrounding properties. It may require any such applications to be advertised and may (if it approves any such application) impose conditions relating to:-
 - · The provision of landscaping;
 - In the Residential and Local Rural Zones the use of non-reflective natural colours which blend with the natural landscape;
 - The site being so ordered and maintained as not to prejudicially affect the amenity of the locality by reason of appearance
 - Ensuring that the outbuilding shall only be used for purposes incidental to the residential or rural use of the property.

Adoption

Adopted by Council at its meeting of 20 December 2005 Amended by Council at its meeting of 15 July 2008 Amended by Council at its meeting of 18 October2011

Amended by Council at its meeting of 20 December 2011

Amended by Council at its meeting of 19 September 2017

10.2. AUSTRALIA DAY COMMUNITY CITIZENSHIP AWARDS

Proponent	Various
Owner	
Location/Address	
Author of Report	Sue Dowson, Deputy CEO
Date of Meeting	15 December 2020
Previous Reports	
Disclosure of any Interest	
File Reference	4.1.9
Attachments	Confidential nominations under separate cover

BRIEF SUMMARY

To consider nominations for the Australia Day Community Citizenship and Sports Star Awards The Awards are:

- Community Citizen of the Year (Youth)
- Community Citizen of the Year (Senior)
- Active Citizenship (Group or Event)
- Shire of Woodanilling Sports Star of the Year (Under 25)
- Shire of Woodanilling Sports Star of the Year (Over 25)
- Long Service Award

BACKGROUND/COMMENT

Nominations closed on December 5 2020 and all nominations received will be tabled at the December Council meeting.

The Australia Day Council requires that all names are to be submitted by 16 December 2020 to enable the certificates to be ready for presentation on Australia Day.

The nomination form link was included on staff emails, on the Shire Website and Facebook page, the October Wongi and nomination forms were placed at the local store, Tavern and Shire office.

Nomination forms were also emailed to councillors.

STATUTORY/LEGAL IMPLICATIONS

Local Government Act 1995:

S.5.23. Meetings generally open to public

1. (1) Subject to subsection (2), the following are to be open to members of the public;

(a) All council meetings; and

(b) All meetings of any committee to which a local government power or duty has been delegated.

2. (2) If a meeting is being held by a council or by a committee referred to in subsection (1) (b), the council or committee may close to members of the public the meeting, or part of the meeting, if the meeting or the part or the part if the meeting deals with any of the following –
(b) the personal affairs of any person;

POLICY IMPLICATIONS

N/A

FINANCIAL IMPLICATIONS

Nil

STRATEGIC IMPLICATIONS

Nil

CONSULTATION/COMMUNICATION

As the Awards remain confidential until presentations, no consultation has occurred.

RISK MANAGEMENT

Insignificant (1)

VOTING REQUIREMENTS

Simple Majority

Cr Thomson declared an impartiality to this item.

Cr Jefferies left the meeting at 5.05pm and returned at 5.06pm.

OFFICER'S RECOMMENDATION – ITEM 10.2 CONFIDENTIAL AUSTRALIA DAY COMMUNITY CITIZENSHIP AWARDS

Moved Cr Morrell seconded Cr Jefferies

That Council consider the nominations for these awards in committee, pursuant to S.5.23 (2) (b) of the Local Government Act.

Youth Community Citizen of the Year Recognised as Sport Start of the Year Under 25 – James Shackley Active Citizen award over 25 – Paul and Amanda Mader.

Active Citizen award under 25 – Frank, Leanne & William Mader.

Active Citizenship Award for a community group or event -Acknowledge the Woodanilling Community for the involvement in the Katanning Bushfire in Feb 2020

CARRIED 6/0

11. COUNCILLOR'S REPORTS ON MEETINGS ATTENDED

11.1.COUNCILLOR'S MEETINGS ATTENDED FOR THE PERIOD – 18/11/2020 – 11/12/2020

Great Southern Zone Meeting & AGM, RRG meeting 23/11/2020, GSRRAG 26/11/20 – Cr Douglas

Cr Douglas spoke on the RRG, a workshop is to take place early 2021 Cr Douglas and Cr Morrell to attend the workshop. Funding available for bridges Woodanilling are on top of all bridge inspections.

Regional Road Forum in Perth 11th Feb 2021, not enough truck bays.

New WANDRA through DFES – evidence required from work completed last claim period. Low cost shoulder improvement funding– Robinson Road could be eligible.

WALGA Zone meeting - presentation from DFES, telecommunication resilience.

GSRRAG meeting – Cr Douglas and Albany letter to the minister regarding the amount of money currently being offered to Regional Sports back to \$26million.

Active communities Katanning \$24mil.

Mitigation work around the town next application round – Boyerine, more work within Quartermaine and Treasure Rd.

12. ELECTED MEMBERS' MOTION OF WHICH PREVIOUS NOTICE HAS BEEN GIVEN

13. MOTIONS WITHOUT NOTICE BY PERMISSION OF THE COUNCIL

13.1.COUNCILLORS AND /OR OFFICERS

14. ITEMS FOR DISCUSSION

Nil

15. INFORMATION ITEMS

15.1.ADOPTION OF INFORMATION REPORTS

RECOMMENDATION – INFORMATION REPORT 15/12/2020

Moved Cr Morrell seconded Cr Brown That Council endorses the information contained in the following information reports.

CARRIED 6/0

15.2.WWLZ INFORMATION REPORT – FOR THE PERIOD – OCT 2020 – NOV 2020

GLOSSARY

NLP	- National Landcare Programme
SWCC	- South West Catchments Council
SCNRM	- South Coast Natural Resource Management
GWL	- Gondwana Link
GA	- Greening Australia

EOI - Expression of Interest

MANAGEMENT COMMITTEE MEETING

Last Meeting: 14th Oct

Next Meeting: To be confirmed

LANDCARE COORDINATION FUNDING 2020 / 2021

- SWCC Pollinator Project \$55,500
- State NRM Community Grant Wagin Lake Fauna Hotspot & Bird hide \$19,271
- Kent LCDC 20MT \$4,225
- Kent LCDC Fox Management \$6766
- State NRM Increasing community capacity for feral pig management in the WWLZ \$27,372
- SWCC Black Cocaktoo Nesting Sites Round 2 \$2642
- State NRM Boardwalk for bird hide \$26,112 NEW PROJECT
- Community Fauna Project \$133,340 NEW PROJECT

STRATEGIC PLANNING

Nil

CATCHMENT/COMMUNITY DEVELOPMENT

Nil

COMPLETED EVENTS

- Wagin DHS social sciences class information session 11th August
- Wagin DHS Phoebe Phascogale incursion 26th August
- Woodanilling Primary School nightstalk 17th September
- Woody Primary School Phoebe Phascogale education incursion 18th Sept
- Feral Pig Trapping Field Day 27th Oct
- Broomehill Primary School Phoebe Phascogale 9th Nov

COMING EVENTS

Nil

CURRENT/ONGOING PROJECTS:

STATE NRM – REVITALISING RESERVES IN WAGIN - \$15,101

Reporting completed. Project Closed

SWCC – POLLINATOR PROJECT STAGE 2 \$218,000 (OVER 4 YEARS)

 Currently in discussion with farmers as to works preferred in 2021, ordering seedlings, reporting on end of year works.

SHIRE OF KENT – 20 MILLION TREES \$4225

• GA completed final monitoring, no more works to take place on site.

SHIRE OF KENT – FOX CONTROL

Ongoing baiting continues – final baiting will be in Feb 2021

STATE NRM – WAGIN LAKE FAUNA HOTSPOT & BIRDHIDE

• Final signage has been erected, currently undertaking final reporting

STATE NRM – INCREASEING COMMUNITY CAPACITY FOR FERAL PIG MANAGEMENT IN WWLZ \$27,372

- Due to contact attendee's after harvest and determine desire for monitoring for trapping.
- On-going monitoring of population at Dohle's farm due to harvest pigs have become

SWCC - BLACK COCAKTOO NESTING SITES REHABILITATION - \$2000

• One site located in Woodanilling needs follow up assessment.

STATE NRM – HELPING OUR WAGIN-WOODY COMMUNITY TO UNDERSTAND AND PROTECT OUR SPECIES - \$133,340

• Completing conditional requirements for contracting to commence.

STATE NRM – WAGIN LAKE FAUNA HOTSPOT STAGE 2 – BOARDWALK - \$26,112

• Completing conditional requirements for contracting to commence.

APPLICATION SUBMITTED

- State NRM Small Grant
 Further works at Wagin Lake boardwalk for bird hide when lake is full SUCESSFUL
- State NRM Large Grant Devolved grant for fencing and revegetation – focus on ecosystem function lack due to land clearing. SUCCESSFUL
- State NRM Large Grant Applying for regenerative agriculture project using grazing management strategies to improve sustainability. - UNSUCCESSFUL
- Smart Farms Small Grants Regenerative agriculture application similar to one listed above in the event it is not successful.
 STILL PENDING

APPLICATIONS UNDERWAY

Nil

15.3.CESM INFORMATION REPORT – FOR THE PERIOD 01/10/2020

BRIEF SUMMARY

- Day to day activities that arise
- Animal Welfare Funding Animals Welfare Procedure in Emergencies approved.
- Fire Reports as required
- Meeting DFES re ESL
- Attended the BFAC
- Coordinated Water Bomber refill training Sunday 1 Nov. Cancelled due to weather cell. Cancelled seconded session due to weather cell again.
- Organised Chiefs / Deputies and CEOS Meeting re Bushfire Training and the need to make it 1 day for Farmer response Units and must be relevant.
- Ordered PPE and other equipment. Purchased Covid PPE (in storage).
- Ground Controller Training scheduled for 28 Jan
- Completed Fire Investigation Course Assessments x 5. Will complete practical 2 day in Perth next year.
- Attended the LEMC Meeting Nyabing
- Update LEMA and other lists.
- Meeting with Woodanilling and Kent to review full LEMA
- Regional Bushfire Exercise held in Katg with neighbouring shires
- Stand Katanning Show organised resourses Katanning Fire and how to Prepare your Property etc
- State Meeting regarding Section 33 Bushfire Act with Cornerstone Legal
- CESM Vehicle changeover completed
- Process Permits to Burn
- AVL Checks Monthly
- Catch ups with Sue re MAF and other items as required.
- Processing Insurance Claims for Damage to Volunteer Fire fighter Vehicles and Injury Reports to DFES and Shire. Completed
- UCL Budget for 2020 / 21 ongoing. With Sue and Derek Jones
- Attended weekly DFES Staff Meeting and State Briefings
- Attended 2 State Operational Meeting pre-fire season.
- Assisted with the HVMB notifications
- Supported a training Burn near the golf club showing lighting patterns.
- Coordinating Training program for the area and scheduling courses. BFF was held in Broomehill.
- Bushfire Training Package update DFES. Ongoing when time permits.
- Radio maintenance ongoing
- Organised First Aid Training for Bushfire Volunteers before the end of season meeting.

15.4.MONTHLY FINANCIAL REPORTS – FOR THE PERIOD 01/10/2020– 31/10/2020

SHIRE OF WOODANILLING

MONTHLY FINANCIAL REPORT (Containing the Statement of Financial Activity) For the period ending 30 November 2020

LOCAL GOVERNMENT ACT 1995 LOCAL GOVERNMENT (FINANCIAL MANAGEMENT) REGULATIONS 1996

TABLE OF CONTENTS

Statement	of Financial Activity by Program	3			
Statement	of Financial Activity by Nature or Type	5			
Basis of Pre	paration	6			
Note 5Payables1Note 6Rate Revenue1Note 7Disposal of Assets1					
Note 2	Cash and Financial Assets	8			
Note 3	Receivables	9			
Note 4	Other Current Assets	10			
Note 5	Payables	11			
Note 6	Rate Revenue	12			
Note 7	Disposal of Assets	13			
Note 8	Capital Acquisitions	14			
Note 9	Cash Reserves	15			
Note 10	Other Current Liabilities	16			
Note 11	Operating grants and contributions	17			
Note 12	Non operating grants and contributions	18			
Note 13	Trust Fund	19			
Note 14	Explanation of Material Variances	20			

KEY TERMS AND DESCRIPTIONS

FOR THE PERIOD ENDED 30 NOVEMBER 2020

STATUTORY REPORTING PROGRAMS

Shire operations as disclosed in these financial statements encompass the following service orientated activities/programs.

PROGRAM NAME AND OBJECTIVES	ACTIVITIES
GOVERNANCE	Members of Council, civic reception, functions, public relations, electoral
Members of Council	requirements and administration.
Administration	
GENERAL PURPOSE FUNDING	
Rates	Rates, General Purpose Government Grants, Interest on Investments.
General Purpose Revenue	
LAW, ORDER, PUBLIC SAFETY	
Fire Prevention	Supervision of various by-laws, fire prevention and animal control.
Animal Control	
Other	
HEALTH	
Preventative Services	Food Control, meat inspection, water testing and health inspection services.
Community Health	
, Other	
EDUCATION AND WELFARE	
Disability Access & Inclusion	Well aged housing and services for youth and aged.
Care of Senior Citizens	
HOUSING	
Staff Housing	Provision and maintenance of staff housing.
Sanitation	Refuse site, cemetery and public conveniences.
Stormwater Drainage	
Town Planning Protection of Environment	
Other	
RECREATION AND CULTURE	
Public Halls	Maintenance of halls, parks, gardens and ovals. Library and heritage.
Swimming areas	
Libraries	
Other	
TRANSPORT	
Road Construction	Road construction and maintenance, footpaths and traffic signs.
Road Maintenance	
Road Plant Purchases	
Transport Licensing Agency	
ECONOMIC SERVICES	
Rural Services	Area promotion, pest control and building control.
Tourism	
Building Control	
Other	
OTHER PROPERTY AND SERVICES	
Private Works	Private works, public works overheads and plant operation.
Public Works Overheads	
Plant Operating Costs	
Stock Control	

STATUTORY REPORTING PROGRAMS

	Ref Note	Adopted Budget	YTD Budget (a)	YTD Actual (b)	Var. \$ (b)-(a)	Var. % (b)-(a)/(a)	Var.
		\$	\$	\$	\$	%	
Opening funding surplus / (deficit)	1(c)	361,121	361,121	365,773	4,652	1.29%	
Revenue from operating activities							
Governance		7,300	3,042	2	(3,040)	(99.93%)	
General purpose funding - general rates	6	772,376	321,823	770,514	448,691	139.42%	
General purpose funding - other		398,469	166,029	204,995	38,966	23.47%	
Law, order and public safety		58,309	24,295	59,266	34,971	143.94%	
Health		800	333	0	(333)	(100.00%)	
Education and welfare		92,500	38,542	64,078	25,536	66.25%	
Housing		17,200	7,167	9,383	2,216	30.92%	
Community amenities		36,800	15,333	24,380	9,047	59.00%	
Recreation and culture		1,800	750	1,193	443	59.07%	_
Transport		322,962	134,568	61,404	(73,164)	(54.37%)	_
Economic services		53,500	22,292	2,226	(20,066)	(90.01%)	
Other property and services		57,593	23,997	13,760	(10,237)	(42.66%)	
		1,819,609	758,171	1,211,201	453,030		
Expenditure from operating activities							
Governance		(136,313)	(56,797)	(340,122)	(283,325)	(498.84%)	•
General purpose funding		(4,820)	(2,008)	(240)	1,768	88.05%	
Law, order and public safety		(92,000)	(38,333)	(42,408)	(4,075)	(10.63%)	
Health		(38,737)	(16,140)	(875)	15,265	94.58%	
Education and welfare		(44,100)	(18,375)	(6,459)	11,916	64.85%	-
Housing		(68,000)	(28,333)	(18,124)	10,209	36.03%	
Community amenities		(93 <i>,</i> 526)	(38,969)	(42,810)	(3,841)	(9.86%)	
Recreation and culture		(155,000)	(64,583)	(41,958)	22,625	35.03%	
Transport		(1,762,711)	(734 <i>,</i> 463)	(358,318)	376,145	51.21%	
Economic services		(65,000)	(27,083)	(25,468)	1,615	5.96%	
Other property and services		(21,700)	(9,042)	8,844	17,886	197.81%	
		(2,481,907)	(1,034,126)	(867,940)	166,186		
Non-cash amounts excluded from operating activities	1(a)	817,345	340,560	0	(340,560)	(100.00%)	•
Amount attributable to operating activities	-(-)	155,047	64,605	343,261	278,656	(/	
Investing Activities							
Proceeds from non-operating grants, subsidies and							
contributions	12	576,353	240,147	0	(240,147)	(100.00%)	▼
Proceeds from disposal of assets Payments for property, plant and equipment and	7	100,000	8,333	0	(8,333)	(100.00%)	
infrastructure	8	(1,360,800)	(226,800)	(32,891)	193,909	85.50%	
Amount attributable to investing activities		(684,447)	21,680	(32,891)	(54,571)	05.50%	
Financing Activities							
Transfer from reserves	9	389,000	32,417	0	(32,417)	(100.00%)	•
Transfer to reserves	9	(220,000)	(18,333)	(104)	18,229	99.43%	
Amount attributable to financing activities		169,000)	14,083	(104)	(14,187)	33.43%	
Closing funding curplus ((deficit)	1(a)	704	AC1 400	676.030			
Closing funding surplus / (deficit)	1(c)	721	461,488	676,039			

KEY INFORMATION

▲ ▼ Indicates a variance between Year to Date (YTD) Actual and YTD Actual data as per the adopted materiality threshold. Refer to threshold. Refer to Note 14 for an explanation of the reasons for the variance.

The material variance adopted by Council for the 2020-21 year is \$10,000 or 10.00% whichever is the greater.

This statement is to be read in conjunction with the accompanying Financial Statements and notes.

KEY TERMS AND DESCRIPTIONS FOR THE PERIOD ENDED 30 NOVEMBER 2020

REVENUE

RATES

All rates levied under the *Local Government Act 1995*. Includes general, differential, specified area rates, minimum rates, interim rates, back rates, ex-gratia rates, less discounts and concessions offered. Exclude administration fees, interest on instalments, interest on arrears, service charges and sewerage rates.

OPERATING GRANTS, SUBSIDIES AND CONTRIBUTIONS

Refers to all amounts received as grants, subsidies and contributions that are not non-operating grants.

NON-OPERATING GRANTS, SUBSIDIES AND CONTRIBUTIONS

Amounts received specifically for the acquisition, construction of new or the upgrading of identifiable non financial assets paid to a local government, irrespective of whether these amounts are received as capital grants, subsidies, contributions or donations.

REVENUE FROM CONTRACTS WITH CUSTOMERS

Revenue from contracts with customers is recognised when the local government satisfies its performance obligations under the contract.

FEES AND CHARGES

Revenues (other than service charges) from the use of facilities and charges made for local government services, sewerage rates, rentals, hire charges, fee for service, photocopying charges, licences, sale of goods or information, fines, penalties and administration fees. Local governments may wish to disclose more detail such as rubbish collection fees, rental of property, fines and penalties, other fees and charges.

SERVICE CHARGES

Service charges imposed under *Division 6 of Part 6 of the Local Government Act 1995. Regulation 54 of the Local Government (Financial Management) Regulations 1996* identifies these as television and radio broadcasting, underground electricity and neighbourhood surveillance services. Exclude rubbish removal charges. Interest and other items of a similar nature received from bank and investment accounts, interest on rate instalments, interest on rate arrears and interest on debtors.

INTEREST EARNINGS

Interest and other items of a similar nature received from bank and investment accounts, interest on rate instalments, interest on rate arrears and interest on debtors.

OTHER REVENUE / INCOME

Other revenue, which can not be classified under the above headings, includes dividends, discounts, rebates etc.

PROFIT ON ASSET DISPOSAL

Excess of assets received over the net book value for assets on their disposal.

NATURE OR TYPE DESCRIPTIONS

EXPENSES

EMPLOYEE COSTS

All costs associate with the employment of person such as salaries, wages, allowances, benefits such as vehicle and housing, superannuation, employment expenses, removal expenses, relocation expenses, worker's compensation insurance, training costs, conferences, safety expenses, medical examinations, fringe benefit tax, etc.

MATERIALS AND CONTRACTS

All expenditures on materials, supplies and contracts not classified under other headings. These include supply of goods and materials, legal expenses, consultancy, maintenance agreements, communication expenses, advertising expenses, membership, periodicals, publications, hire expenses, rental, leases, postage and freight etc. Local governments may wish to disclose more detail such as contract services, consultancy, information technology, rental or lease expenditures.

UTILITIES (GAS, ELECTRICITY, WATER, ETC.)

Expenditures made to the respective agencies for the provision of power, gas or water. Exclude expenditures incurred for the reinstatement of roadwork on behalf of these agencies.

INSURANCE

All insurance other than worker's compensation and health benefit insurance included as a cost of employment.

LOSS ON ASSET DISPOSAL

Shortfall between the value of assets received over the net book value for assets on their disposal.

DEPRECIATION ON NON-CURRENT ASSETS

Depreciation expense raised on all classes of assets.

INTEREST EXPENSES

Interest and other costs of finance paid, including costs of finance for loan debentures, overdraft accommodation and refinancing expenses.

OTHER EXPENDITURE

Statutory fees, taxes, allowance for impairment of assets, member's fees or State taxes. Donations and subsidies made to community groups.

BY NATURE OR TYPE

	Ref Note	Adopted Budget	YTD Budget (a)	YTD Actual (b)	Var. \$ (b)-(a)	Var. % (b)-(a)/(a)	Var.
		\$	\$	\$	\$	%	
Opening funding surplus / (deficit)	1(c)	361,121	361,121	365,773	4,652	1.29%	
Revenue from operating activities							
Rates	6	772,376	321,823	770,514	448,691	139.42%	
Operating grants, subsidies and contributions	11	590,443	246,018	270,803	24,785	10.07%	
Fees and charges		390,030	162,513	156,885	(5 <i>,</i> 628)	(3.46%)	
Interest earnings		5,200	2,167	1,172	(995)	(45.92%)	
Other revenue		600	250	11,827	11,577	4630.80%	
Profit on disposal of assets	7	60,960	25,400	0	(25,400)	(100.00%)	•
	-	1,819,609	758,171	1,211,201	453,030	. ,	
Expenditure from operating activities							
Employee costs		(1,078,324)	(449,302)	(452,804)	(3,502)	(0.78%)	
Materials and contracts		(263,000)	(109,583)	(270,192)	(160,609)	(146.56%)	•
Utility charges		(95,912)	(39,963)	(21,114)	18,849	47.17%	
Depreciation on non-current assets		(878,305)	(365,960)	(,)	365,960	100.00%	
Insurance expenses		(91,366)	(38,069)	(81,174)	(43,105)	(113.23%)	-
Other expenditure		(75,000)	(31,250)	(42,656)	(11,406)	(36.50%)	÷
	-	(2,481,907)	(1,034,127)	(867,940)	166,187	(30.3070)	•
Non-cash amounts excluded from operating activities Amount attributable to operating activities	1(a)	817,345 155,047	340,560 64,604	0 343,261	(340,560) 278,657	(100.00%)	•
Investing activities							
Proceeds from non-operating grants, subsidies and							
contributions	12	576,353	240,147	0	(240,147)	(100.00%)	•
Proceeds from disposal of assets	7	100,000	8,333	0	(8,333)	(100.00%)	
Proceeds from financial assets at amortised cost - self		,	-,		(-/)	(,	
supporting loans	9	0	0	0	0	0.00%	
Payments for financial assets at amortised cost - self							
supporting loans	9	0	0	0	0	0.00%	
Payments for property, plant and equipment and		(4,000,000)	(226.022)	(22.004)			
infrastructure	8	(1,360,800)	(226,800)	(32,891)	193,909	85.50%	
Amount attributable to investing activities		(684,447)	21,680	(32,891)	(54,571)		
Financing Activities							
Transfer from reserves	9	389,000	32,417	0	(32,417)	(100.00%)	▼
Transfer to reserves	9	(220,000)	(18,333)	(104)	18,229	99.43%	
Amount attributable to financing activities		169,000	14,083	(104)	(14,187)	_	
Closing funding surplus / (deficit)	1(c)	721	461,488	676,039	214,551		

KEY INFORMATION

▲▼ Indicates a variance between Year to Date (YTD) Actual and YTD Actual data as per the adopted materiality threshold.

Refer to Note 14 for an explanation of the reasons for the variance.

This statement is to be read in conjunction with the accompanying Financial Statements and Notes.

MONTHLY FINANCIAL REPORT FOR THE PERIOD ENDED 30 NOVEMBER 2020

BASIS OF PREPARATION

BASIS OF PREPARATION

REPORT PURPOSE

This report is prepared to meet the requirements of *Local Government (Financial Management) Regulations 1996*, *Regulation 34*. Note: The statements and accompanying notes are prepared based on all transactions recorded at the time of preparation and may vary due to transactions being processed for the reporting period after the date of preparation.

BASIS OF ACCOUNTING

This statement comprises a special purpose financial report which has been prepared in accordance with Australian Accounting Standards (as they apply to local governments and not-for-profit entities) and Interpretations of the Australian Accounting Standards Board, and the *Local Government Act 1995* and accompanying regulations.

The Local Government (Financial Management) Regulations 1996 take precedence over Australian Accounting Standards. Regulation 16 prohibits a local government from recognising as assets Crown land that is a public thoroughfare, such as land under roads, and land not owned by but under the control or management of the local government, unless it is a golf course, showground, racecourse or recreational facility of State or regional significance. Consequently, some assets, including land under roads acquired on or after 1 July 2008, have not been recognised in this financial report. This is not in accordance with the requirements of AASB 1051 Land Under Roads paragraph 15 and AASB 116 Property, Plant and Equipment paragraph 7.

Accounting policies which have been adopted in the preparation of this financial report have been consistently applied unless stated otherwise. Except for cash flow and rate setting information, the report has been prepared on the accrual basis and is based on historical costs, modified, where applicable, by the measurement at fair value of selected non-current assets, financial assets and liabilities.

PREPARATION TIMING AND REVIEW

Date prepared: All known transactions up to 11 December 2020

SIGNIFICANT ACCOUNTING POLICES

CRITICAL ACCOUNTING ESTIMATES

The preparation of a financial report in conformity with Australian Accounting Standards requires management to make judgements, estimates and assumptions that effect the application of policies and reported amounts of assets and liabilities, income and expenses. The estimates and associated assumptions are based on historical experience and various other factors that are believed to be reasonable under the circumstances; the results of which form the basis of making the judgements about carrying values of assets and liabilities that are not readily apparent from other sources. Actual results may differ from these estimates.

THE LOCAL GOVERNMENT REPORTING ENTITY

All funds through which the Shire controls resources to carry on its functions have been included in the financial statements forming part of this financial report.

In the process of reporting on the local government as a single unit, all transactions and balances between those funds (for example, loans and transfers between funds) have been eliminated.

All monies held in the Trust Fund are excluded from the financial statements. A separate statement of those monies

GOODS AND SERVICES TAX

Revenues, expenses and assets are recognised net of the amount of GST, except where the amount of GST incurred is not recoverable from the Australian Taxation Office (ATO). Receivables and payables are stated inclusive of GST receivable or payable. The net amount of GST recoverable from, or payable to, the ATO is included with receivables or payables in the statement of financial position. Cash flows are presented on a gross basis. The GST components of cash flows arising from investing or financing activities which are recoverable from, or payable to, the ATO are presented as operating cash flows.

ROUNDING OFF FIGURES

All figures shown in this statement are rounded to the nearest dollar.

NOTE 1 STATEMENT OF FINANCIAL ACTIVITY INFORMATION

(a) Non-cash items excluded from operating activities

The following non-cash revenue and expenditure has been excluded from operating activities within the Statement of Financial Activity in accordance with Financial Management Regulation 32.

	Notes	Adopted Budget	YTD Budget (a)	YTD Actual (b)
Non-cash items excluded from operating activities				
		\$	\$	\$
Adjustments to operating activities				
Less: Profit on asset disposals	7	(60,960)	(25,400)	0
Add: Depreciation on assets		878,305	365,960	0
Total non-cash items excluded from operating acti	vities	817,345	340,560	0
(b) Adjustments to net current assets in the Sta	tement of Financial Activity	,		
The following current assets and liabilities have	been excluded	Last	This Time	Year
from the net current assets used in the Stateme	ent of Financial	Year	Last	to
Activity in accordance with Financial Manageme	ent Regulation	Closing	Year	Date
32 to agree to the surplus/(deficit) after impositi	on of general rates.	30 June 2020	30 November 2019	30 November 2020
Adjustments to net current assets				
Less: Reserves - restricted cash	9	(628,751)	(628,266)	(628,875)
Add: Provisions - employee	10	0	0	0
Total adjustments to net current assets		(628,751)	(628,266)	(628,875)
(c) Net current assets used in the Statement of	Financial Activity			
Current assets				
Cash and cash equivalents	2	1,248,273	1,330,658	1,475,353
Rates receivables	3	62,125	106,211	147,309
Receivables	3	116,023	58,708	23,911
Other current assets	4	9,571	18,904	9,571
Less: Current liabilities				
Payables	5	(224,651)	(70,685)	(137,670)
Contract liabilities	10	(69,286)	(157 <i>,</i> 556)	(66,050)
Provisions	10	(147,531)	(142,049)	(147,531)
Less: Total adjustments to net current assets	1(b)	(628,751)	(628,266)	(628,875)
Closing funding surplus / (deficit)		365,773	515,925	676,039

CURRENT AND NON-CURRENT CLASSIFICATION

In the determination of whether an asset or liability is current or non-current, consideration is given to the time when each asset or liability is expected to be settled. Unless otherwise stated assets or liabilities are classified as current if expected to be settled within the next 12 months, being the Council's operational cycle.

OPERATING ACTIVITIES NOTE 2 CASH AND FINANCIAL ASSETS

				Total			Interest	Maturity
Description	Classification	Unrestricted	Restricted	Cash	Trust	Institution	Rate	Date
		\$	\$	\$	\$			
Cash on hand								
Municipal - Cash at Bank	Cash and cash equivalents	846,028	0	846,028		NAB	0.10%	NA
Cash on hand - Floats and Petty Cash	Cash and cash equivalents	450	0	450		Cash	0.00%	NA
Reserve - Cash at Bank	Cash and cash equivalents	0	628,875	628,875		NAB	0.10%	NA
Trust - Cash at Bank	Cash and cash equivalents	0	0	0	0	NAB	0.00%	NA
Total		846,478	628,875	1,475,353	0			
Comprising								
Cash and cash equivalents		846,478	628,875	1,475,353	0			
		846,478	628,875	1,475,353	0	-		

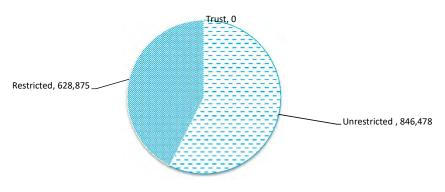
KEY INFORMATION

Cash and cash equivalents include cash on hand, cash at bank, deposits available on demand with banks and other short term highly liquid investments highly liquid investments with original maturities of three months or less that are readily convertible to known amounts of cash and which are subject to an insignificant risk of changes in value and bank overdrafts. Bank overdrafts are reported as short term borrowings in current liabilities in the statement of net current assets.

The local government classifies financial assets at amortised cost if both of the following criteria are met:

- the asset is held within a business model whose objective is to collect the contractual cashflows, and
- the contractual terms give rise to cash flows that are solely payments of principal and interest.

Financial assets at amortised cost held with registered financial institutions are listed in this note other financial assets at amortised cost are provided in Note 4 - Other assets.



NOTES TO THE STATEMENT OF FINANCIAL ACTIVITY

FOR THE PERIOD ENDED 30 NOVEMBER 2020

OPERATING ACTIVITIES NOTE 3 RECEIVABLES


Rates receivable	30 Jun 2020	30 Nov 2020
	\$	\$
Opening arrears previous years	52,210	62,125
Levied this year	771,494	770,514
Less - collections to date	(761,579)	(685,330)
Equals current outstanding	62,125	147,309
Net rates collectable	62,125	147,309
% Collected	92.5%	82.3%

Receivables - general	Credit	Current		30 Days	60 Days	90+ Days	Total
	\$	\$		\$	\$	\$	\$
Receivables - general	(1,418)		886	0	0	20,724	20,192
Percentage	(7.0%)		4.4%	0%	0%	102.6%	
Balance per trial balance							
Sundry receivable							
GST receivable							3,719
Total receivables general outstandin	g						23,911
Amounts shown above include GST (whore applicable)						

Amounts shown above include GST (where applicable)

KEY INFORMATION

Trade and other receivables include amounts due from ratepayers for unpaid rates and service charges and other amounts due from third parties for goods sold and services performed in the ordinary course of business. Receivables expected to be collected within 12 months of the end of the reporting period are classified as current assets. All other receivables are classified as non-current assets. Collectability of trade and other receivables is reviewed on an ongoing basis. Debts that are known to be uncollectible are written off when identified. An allowance for impairment of receivables is raised when there is objective evidence that they will not be collectible.



NOTES TO THE STATEMENT OF FINANCIAL ACTIVITY

FOR THE PERIOD ENDED 30 NOVEMBER 2020

OPERATING ACTIVITIES NOTE 4 OTHER CURRENT ASSETS

	Opening Asset		Asset	Closing
	Balance	Increase	Reduction	Balance
Other current assets	1 July 2020			30 November 2020
	\$	\$	\$	\$
Inventory				
Fuel and Materials	8,521	0	0	8,521
Prepayments				
Prepayments	1,050	0	0	1,050
Total other current assets	9,571	0	0	9,571
Amounts shown above include GST (where applicable)				

KEY INFORMATION

Inventory

Inventories are measured at the lower of cost and net realisable value.

Net realisable value is the estimated selling price in the ordinary course of business less the estimated costs of completion and the estimated costs necessary to make the sale.

NOTES TO THE STATEMENT OF FINANCIAL ACTIVITY

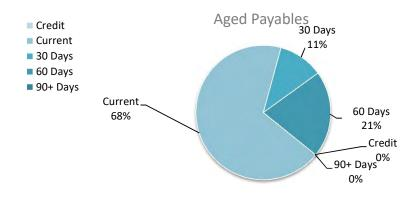
FOR THE PERIOD ENDED 30 NOVEMBER 2020

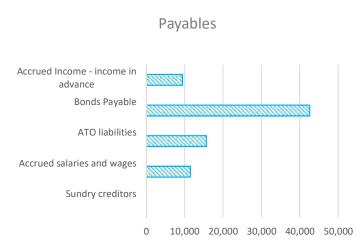
OPERATING ACTIVITIES NOTE 5 Payables

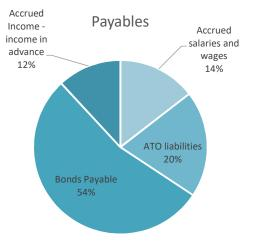
Payables - general	Credit	Current	30 Days	60 Days	90+ Days	Total
	\$	\$	\$	\$	\$	\$
Payables - general	0	40,004	6,320	12,173		58,497
Percentage	0%	68.4%	10.8%	20.8%	0%	
Balance per trial balance						
Sundry creditors						
Accrued salaries and wages						11,488
ATO liabilities						15,660
Bonds Payable						42,611
Accrued Income - income in advance						9,414
Total payables general outstanding						137,670
Amounts shown above include GST (who	ere applicable)					

KEY INFORMATION

Trade and other payables represent liabilities for goods and services provided to the Shire that are unpaid and arise when the Shire becomes obliged to make future payments in respect of the purchase of these goods and services. The amounts are unsecured, are recognised as a current liability and are normally paid within 30 days of recognition.







15 December 2020

NOTES TO THE STATEMENT OF FINANCIAL ACTIVITY

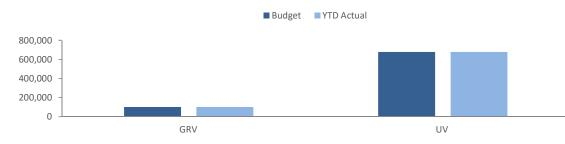
FOR THE PERIOD ENDED 30 NOVEMBER 2020

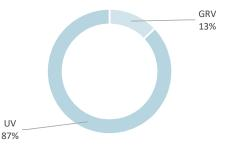
OPERATING ACTIVITIES NOTE 6 RATE REVENUE

General rate revenue					Budg	et			Y	D Actual	
	Rate in	Number of	Rateable	Rate	Interim	Back	Total	Rate	Interim	Back	Total
	\$ (cents)	Properties	Value	Revenue	Rate	Rate	Revenue	Revenue	Rates	Rates	Revenue
RATE TYPE				\$	\$	\$	\$	\$	\$	\$	\$
Gross rental value											
GRV	0.1140	99	880,800	100,438			100,438	100,438			100,438
Unimproved value											
UV	0.0054	194	125,612,000	677,300			677,300	677,920		0	677,920
Sub-Total		293	126,492,800	777,738	0	0	777,738	778,358	0	0	778,358
Minimum payment	Minimum \$										
Gross rental value											
GRV	390	65		25,350			25,350	25,350		0	25,350
Unimproved value											
UV	390	20		7,800			7,800	7,800		0	7,800
Sub-total		85	0	33,150	0	0	33,150	33,150	0	0	33,150
Discount							(31,087)				(40,994)
Concession							(7,425)				0
Total general rates							772,376				770,514

KEY INFORMATION

Prepaid rates are, until the taxable event for the rates has occurred, refundable at the request of the ratepayer. Rates received in advance give rise to a financial liability. On 1 July 2020 the prepaid rates were recognised as a financial asset and a related amount was recognised as a financial liability and no income was recognised. When the taxable event occurs the financial liability is extinguished and income recognised for the prepaid rates that have not been refunded.



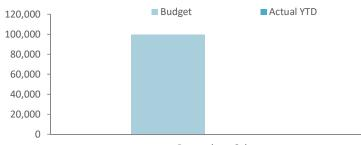


15 December 2020

NOTES TO THE STATEMENT OF FINANCIAL ACTIVITY FOR THE PERIOD ENDED 30 NOVEMBER 2020

OPERATING ACTIVITIES NOTE 7 DISPOSAL OF ASSETS

				Budget				YTD Actual	
		Net Book				Net Book			
Asset Ref.	Asset description	Value	Proceeds	Profit	(Loss)	Value	Proceeds	Profit	(Loss)
		\$	\$	\$	\$	\$	\$	\$	\$
	Plant and equipment								
	Transport								
	John Deere Grader 670D	39,040	100,000	60,960	0	0	0	0	0
		39,040	100,000	60,960	0	0	0	0	0



Proceeds on Sale

INVESTING ACTIVITIES NOTE 8 CAPITAL ACQUISITIONS

				YTD Actual
Capital acquisitions	Budget	YTD Budget	YTD Actual	Variance
	\$	\$	\$	\$
Furniture and equipment	80,000	13,333	0	(13,333)
Plant and equipment	489,000	81,500	0	(81,500)
Infrastructure - roads	710,800	118,467	32,891	(85,576)
Infrastructure - drainage	61,000	10,167	0	(10,167)
Infrastructure - footpaths	20,000	3,333	0	(3,333)
Payments for Capital Acquisitions	1,360,800	226,800	32,891	(193,909)
Right of use assets	0	0	0	0
Total Capital Acquisitions	1,360,800	226,800	32,891	(193,909)
Capital Acquisitions Funded By:				
	\$	\$	\$	\$
Capital grants and contributions	576,353	240,147	0	(240,147)
Other (disposals & C/Fwd)	100,000	8,333	0	(8,333)
Cash backed reserves				
Plant replacement reserve	389,000	32,417	0	(32,417)
Contribution - operations	295,447	(54,097)	32,891	86,988
Capital funding total	1,360,800	226,800	32,891	(193,909)

SIGNIFICANT ACCOUNTING POLICIES

All assets are initially recognised at cost. Cost is determined as the fair value of the assets given as consideration plus costs incidental to the acquisition. For assets acquired at no cost or for nominal consideration, cost is determined as fair value at the date of acquisition. The cost of non-current assets constructed by the local government includes the cost of all materials used in the construction, direct labour on the project and an appropriate proportion of variable and fixed overhead. Certain asset classes may be revalued on a regular basis such that the carrying values are not materially different from fair value. Assets carried at fair value are to be revalued with sufficient regularity to ensure the carrying amount does not differ materially from that determined using fair value at reporting date.

TTD Budget 1,600 1,400 -1,200 -1,000 -800 -600 -400 -200 -0

Thousands

Shire of Woodanilling

NOTES TO THE STATEMENT OF FINANCIAL ACTIVITY FOR THE PERIOD ENDED 30 NOVEMBER 2020

OPERATING ACTIVITIES

NOTE 9

CASH RESERVES

Cash backed reserve

				Budget Transfers	Actual Transfers	Budget Transfers	Actual Transfers		
	Opening	Budget Interest	Actual Interest	In	In	Out	Out	Budget Closing	Actual YTD
Reserve name	Balance	Earned	Earned	(+)	(+)	(-)	(-)	Balance	Closing Balance
	\$	\$	\$	\$	\$	\$	\$	\$	\$
Plant replacement reserve	448,772	2	89	220,000	0	(389,000)	0	279,772	448,861
Building reserve	42,073	3	8		0		0	42,073	42,081
Affordable housing reserve	102,264	4	20		0		0	102,264	102,284
Office equipment reserve	14,024	4	3		0		0	14,024	14,027
Road construction reserve	21,61	8	4		0		0	21,618	21,622
	628,75	1 0	104	220,000	0	(389,000)	0	459,751	628,875

15 December 2020

NOTES TO THE STATEMENT OF FINANCIAL ACTIVITY

FOR THE PERIOD ENDED 30 NOVEMBER 2020

OPERATING ACTIVITIES NOTE 10

	\$	4		30 November 2020
		\$	\$	\$
11	3,236	0	(3,236)	0
12	66,050	0	0	66,050
	69,286	0	(3,236)	66,050
	85,120	0	0	85,120
	62,411	0	0	62,411
	147,531	0	0	147,531
	216,817	0	(3,236)	213,581
		62,411 147,531	62,411 0 147,531 0	62,411 0 0 147,531 0 0

A breakdown of contract liabilities and associated movements is provided on the following pages at Note 11 and 12

KEY INFORMATION

Provisions

Provisions are recognised when the Shire has a present legal or constructive obligation, as a result of past events, for which it is probable that an outflow of economic benefits will result and that outflow can be reliably measured.

Provisions are measured using the best estimate of the amounts required to settle the obligation at the end of the reporting period.

Employee benefits

Short-term employee benefits

Provision is made for the Shire's obligations for short-term employee benefits. Short-term employee benefits are benefits (other than termination benefits) that are expected to be settled wholly before 12 months after the end of the annual reporting period in which the employees render the related service, including wages, salaries and sick leave. Short-term employee benefits are measured at the (undiscounted) amounts expected to be paid when the obligation is settled.

The Shire's obligations for short-term employee benefits such as wages, salaries and sick leave are recognised as a part of current trade and other payables in the calculation of net current assets.

Other long-term employee benefits

The Shire's obligations for employees' annual leave and long service leave entitlements are recognised as provisions in the statement of financial position.

Long-term employee benefits are measured at the present value of the expected future payments to be made to employees. Expected future payments incorporate anticipated future wage and salary levels, durations of service and employee departures and are discounted at rates determined by reference to market yields at the end of the reporting period on government bonds that have maturity dates that approximate the terms of the obligations. Any remeasurements for changes in assumptions of obligations for other long-term employee benefits are recognised in profit or loss in the periods in which the changes occur. The Shire's obligations for long-term employee benefits are presented as non-current provisions in its statement of financial position, except where the Shire does not have an unconditional right to defer settlement for at least 12 months after the end of the reporting period, in which case the obligations are presented as current provisions.

Contract liabilities

An entity's obligation to transfer goods or services to a customer for which the entity has received consideration (or the amount is due) from the customer. Grants to acquire or construct recognisable non-financial assets to identified specifications be constructed to be controlled by the Shire are recognised as a liability until such time as the Shire satisfies its obligations under the agreement.

NOTE 11 OPERATING GRANTS AND CONTRIBUTIONS

	Unsper	nt operating g	grant, subsidies an	d contributions li	ability	Operating grants, su	ubsidies and contril	outions revenue
		Increase	Liability		Current			
Provider	Liability	in	Reduction	Liability	Liability	Adopted Budget	YTD	YTD Revenue
	1 July 2020	Liability	(As revenue)	30 Nov 2020	30 Nov 2020	Revenue	Budget	Actual
	\$	\$	\$	\$	\$	\$	\$	\$
Operating grants and subsidies								
General purpose funding								
Grants Commission Grants				0		397,869	165,779	198,435
Law, order, public safety								
ESL Grant				0		31,279	13,033	11,941
Education and welfare								
Well Aged Housing Grants				0		40,000	16,667	42,481
Transport								
RRG Direct Funding Grant				0		75,002	31,251	0
Other property and services								
Regional Traineeship Grant 2019	3,236		0 (3,236)	0		44,093	18,372	0
	3,236		0 (3,236)	0	0	588,243	245,101	252,856
Operating contributions								
Governance								
Legal Fees Recoverable				0		1,000	417	4,339
Housing								
Staff Housing Reibursements				0		1,200	500	98
Other property and services								
FBT Reimbursments				0				660
Paid Parental Leave								6,031
Diesel Fuel Rebates				0				6,819
	0		0 0	0	0	2,200	917	17,947
TOTALS	3,236		0 (3,236)	0	0	590,443	246,018	270,803

NOTE 12 NON-OPERATING GRANTS AND CONTRIBUTIONS

	Unspent no	Unspent non operating grants, subsidies and contributions liability				Non operating grants,	subsidies and con	tributions revenue
Provider	Liability 1 July 2020	Increase in Liability	Liability Reduction (As revenue)	Liability 30 Nov 2020	Current Liability 30 Nov 2020	Adopted Budget Revenue	YTD Budget	YTD Revenue Actual (b)
	\$	\$	\$	\$	\$	\$	\$	\$
Non-operating grants and subsidies Transport								
Grant - RRG Project	66,050			66,050	66,050	576,353	240,147	0
	0	(0 0	0	0	0	0	0
TOTALS	66,050	(0 0	66,050	66,050	576,353	240,147	0

NOTE 13 TRUST FUND

Funds held at balance date over which the Shire has no control and which are not included in this statement are as follows:

	Opening Balance	Amount	Amount	Closing Balance
Description	1 July 2020	Received	Paid	30 Nov 2020
	\$	\$	\$	\$
NIL	0	0	0	
	0	0	0	0

KEY INFORMATION

		Trust fund (Year	to date)	
1 —				
1				
1 —				
0				
0				
0				
	1	2	3	4

NOTE 14 EXPLANATION OF MATERIAL VARIANCES

The material variance thresholds are adopted annually by Council as an indicator of whether the actual expenditure or revenue varies from the year to date Actual materially.

The material variance adopted by Council for the 2020-21 year is \$10,000 or 10.00% whichever is the greater.

Reporting Program	Var. \$	Var. %	Timing/ Permanent Explanation of Variance
	\$	%	
Revenue from operating activities			
General purpose funding - rates	448,691	139.42%	Timing
General purpose funding - other	38,966	23.47%	Timing
Law, order and public safety	34,971	143.94%	Timing
Education and welfare	25,536	66.25%	Timing
Transport	(73,164)	(54.37%)	▼ Timing
Economic services	(20,066)	(90.01%)	▼ Timing
Other property and services	(10,237)	(42.66%)	▼ Timing
Expenditure from operating activities			
Governance	(283,325)	(498.84%)	▼ Timing
Health	15,265	94.58%	Timing
Education and welfare	11,916	64.85%	Timing
Housing	10,209	36.03%	Timing
Recreation and culture	22,625	35.03%	Timing
Transport	376,145	51.21%	Timing
Investing activities			
Proceeds from non-operating grants, subsidies and contributions	(240,147)	(100 00%)	▼ Timing
Payments for property, plant and equipment and	(2+0,1+7)	(100.0070)	
infrastructure	193,909	85.50%	Timing
Financing actvities			
Transfer from reserves	(32,417)	(100.00%)	▼ Timing
Transfer to reserves	18,229	99.43%	Timing

15.5.SUNDRY DEBTORS OUTSTANDING – FOR THE PERIOD ENDING – 30/11/2020

SUNDRY DEBTORS OUTSTANDING 90 DAYS OR GREATER

CLIENT #	DETAILS	AMOUNT
120	Standpipe Water Charges	\$39.38
504	Funding	\$5400.00
90614	Standpipe Water	\$10.50
168	Funding	\$14650.00
133	Standpipe Water	\$116.48
90519	Standpipe Water	\$107.00
47	Standpipe Water	\$15.41
21118	Standpipe Water	\$255.50
90415	Reimbursement of Costs	\$129,47
	Total	\$20,723.74

TOTAL SUNDRY DEBTORS OUTSTANDING

30 DAYS AND LESS	60 DAYS	90 DAYS OR GREATER	CREDITS	TOTAL
\$885.60	\$0.00	\$20,723.74	(\$1417.80)	\$20,191.54

15.6.SCHEDULE OF ACCOUNTS PAID FOR THE PERIOD 23/10/2020 – 11/11/2020

SHIRE OF WOODANILLING Minutes of Ordinary Meeting STATEMENT OF PAYMENTS FOR THE PERIOD 30 NOVEMBER 2020

Transaction ID	Date	Name	Description	Amount

Municipal Account

EFT Payment	ts		
EFT5234	06/11/2020 Major Motors	parts	-26.72
EFT5235	06/11/2020 West Australian Newspaper	advertising	-180.00
EFT5236	06/11/2020 Dongolocking Plumbing & Gas	maintenance	-770.00
EFT5237	06/11/2020 Automotive Electrical & 4WD Accessories	parts	-249.82
EFT5238	06/11/2020 The Woodanilling Tavern	catering	-175.00
EFT5239	06/11/2020 McGuffie Transport	freight	-41.25
EFT5240	06/11/2020 Katanning Districts Carpet Care	cleaning contract	-525.00
EFT5241	06/11/2020 Kojonup BMC Embroidery	councillor shirts	-185.00
EFT5242	06/11/2020 Bob Waddell & Associates Pty Ltd	rates consulting	-396.00
EFT5243	06/11/2020 Southern Rural Fabrication	maintenance to standpipe	-1962.41
EFT5244	06/11/2020 Synergy	25 Sep to 24 Oct 2020	-1084.62
EFT5245	06/11/2020 WALGA	councillor training	-975.00
EFT5246	06/11/2020 Staff Lotto	Payroll deductions	-90.00
EFT5247	06/11/2020 Great Southern Fuel Supplies	BULK DIESEL	-9865.63
EFT5248	06/11/2020 PCS	software support	-212.50
EFT5249	06/11/2020 Emerald Garden	flowers for kahlia	-100.00
EFT5250	06/11/2020 Digga-West Earthparts WA	equipment	-270.60
EFT5251	06/11/2020 Grahams Small Motor Centre	parts	-48.00
EFT5252	06/11/2020 Blackwoods	parts	-313.37
EFT5253	06/11/2020 Katanning Hardware	hardware	-35.95
EFT5254	06/11/2020 Albany Best Office Systems	photocopier contract	-956.55
EFT5255	06/11/2020 Great Southern Waste Disposal	rubbish collection	-3570.65
EFT5256	06/11/2020 Staff Christmas Club	Payroll deductions	-494.00
EFT5257	13/11/2020 Woodanilling Men's Shed	maintenance	-478.00
EFT5258	13/11/2020 Di Candilo Steel City	parts	-1135.20
EFT5259	13/11/2020 QFH Multiparts	parts	-79.42
EFT5260	13/11/2020 Filters Plus WA	filters	-455.84
EFT5261	13/11/2020 Les Cooke Instrument Co Pty Ltd	fire weather meter	-561.00
EFT5262	13/11/2020 All Rubber TMH	rubber	-152.06
EFT5263	13/11/2020 Toll Transport	freight	-17.71
EFT5264	13/11/2020 Katanning Districts Carpet Care	cleaning contract	-525.00
EFT5265	13/11/2020 ATO	BAS August 2020	-6614.00
EFT5266	13/11/2020 Katanning Stock & Trading	hardware	-46.20
EFT5267	13/11/2020 Blights Auto Electrics	part	-19.95
EFT5268	13/11/2020 Staff Lotto	Payroll deductions	-45.00
EFT5269	13/11/2020 Beaurepaires Wagin	tyre repair	-97.85
EFT5270	13/11/2020 Perth McIntosh & Son	parts	-932.77
EFT5271	13/11/2020 Emerald Garden	remembrance day wreath	-80.00
EFT5272	13/11/2020 Blackwoods	parts	-65.70
EFT5273	13/11/2020 Staff Christmas Club	Payroll deductions	-227.00
EFT5274	13/11/2020 E Fire & Safety	fire equipment service	-581.90
FET Total Da	umonte		24 642 67

- 34,642.67

Cheque Payı 15332	nents 06/11/2020 Katanning Reticulation & Pump Supplies	parts	-155.40
Total Chequ	e Payments		- 155.40
Direct Debit	Payments		
DD3268.1	02/11/2020 Telstra	11 Oct to 10 Nov	-251.55
DD3292.1	01/11/2020 Westnet	monthly hosting	-124.99
DD3294.1	06/11/2020 Water Corporation	1 Sep 2020 to 31 Oct 2020	-384.62
DD3294.2	02/11/2020 Water Corporation	1 Sep 2020 to 31 Oct 2020	-669.50
DD3294.3	12/11/2020 Water Corporation	1 Sep 2020 to 31 Oct 2020	-3547.35

Shire of Woodanilling

SHIRE OF WOODANILLING Minutes of Ordinary Meeting STATEMENT OF PAYMENTS

FOR THE PERIOD 30 NOVEMBER 2020							
DD3301.1	02/11/2020 Water Corporation	1 Sep 2020 to 31 Oct 2020	-67.93				
DD3310.1	04/11/2020 WA Super	Superannuation contributions	-634.31				
DD3310.2	04/11/2020 Australian Superannuation	Superannuation contributions	-618.52				
DD3310.3	04/11/2020 Hesta	Superannuation contributions	-449.51				
DD3310.4	04/11/2020 MLC Navigator Retirement Plan	Superannuation contributions	-165.90				
DD3310.5	04/11/2020 Colonial Select Personnel Super	Superannuation contributions	-93.90				
DD3310.6	04/11/2020 REST	Superannuation contributions	-150.72				
DD3310.7	04/11/2020 OnePath Custodians	Superannuation contributions	-80.99				
DD3318.1	03/11/2020 NAB - Credit Card	card fee	-1141.51				
DD3319.1	13/11/2020 Telstra	25 Oct to 24 Nov	-336.94				
DD3319.2	02/11/2020 Water Corporation	Aug to Oct	-61.53				
DD3332.1	02/11/2020 Water Corporation	1 Sep 2020 to 31 Oct 2020	-66.10				
DD3334.1	11/11/2020 WA Super	Superannuation contributions	-634.31				
DD3334.2	11/11/2020 Australian Superannuation	Superannuation contributions	-667.75				
DD3334.3	11/11/2020 Hesta	Superannuation contributions	-449.51				
DD3334.4	11/11/2020 MLC Navigator Retirement Plan	Superannuation contributions	-190.47				
DD3334.5	11/11/2020 Colonial Select Personnel Super	Superannuation contributions	-93.90				
DD3334.6	11/11/2020 REST	Superannuation contributions	-149.46				
DD3334.7	11/11/2020 OnePath Custodians	Superannuation contributions	-125.40				
DD3340.1	18/11/2020 WA Super	Superannuation contributions	-689.22				
DD3340.2	18/11/2020 Australian Superannuation	Superannuation contributions	-719.64				
DD3340.3	18/11/2020 Hesta	Superannuation contributions	-449.51				
DD3340.4	18/11/2020 MLC Navigator Retirement Plan	Superannuation contributions	-182.48				
DD3340.5	18/11/2020 Colonial Select Personnel Super	Superannuation contributions	-93.90				
DD3340.6	18/11/2020 REST	Superannuation contributions	-149.46				
DD3340.7	18/11/2020 OnePath Custodians	Superannuation contributions	-65.84				
DD3343.1	24/11/2020 ClickSuper	transaction fee	-7.59				
DD3343.2	20/11/2020 SkyMesh	internet contract	-125.00				

Total Direct Debit Payments

Municipal Account List of Payments Total

15,878.42

-

-

50,676.49

16. CLOSURE OF MEETING

Meeting closed at 6.07 President wished all the staff a merry Christmas and a good years work and thanked the councillors for their support.